
Quilting, Sewing, Knitting, Crocheting, and Cross-Stitching: A Comprehensive Guide to Textile Crafts



Textile crafts are a popular and versatile way to express your creativity. From quilting to sewing to knitting to crocheting to cross-stitching, there are many different textile crafts to choose from. Each craft has its own unique set of materials, techniques, and projects. In this article, we will provide a comprehensive overview of five popular textile crafts: quilting, sewing, knitting, crocheting, and cross-stitching.

A needle pulling thread: Quilt, sew, knit, crochet, cross stitching by Lissa Alexander



★ ★ ★ ★ ★ 4.7 out of 5

Language : English
File size : 50136 KB
Text-to-Speech : Enabled
Screen Reader : Supported
Enhanced typesetting : Enabled
Print length : 561 pages
Lending : Enabled



Quilting

Quilting is the process of sewing together multiple layers of fabric to create a quilt. Quilts can be used for a variety of purposes, including bedding, wall hangings, and table runners. There are many different quilting techniques, but the most common technique is piecing. Piecing involves sewing together small pieces of fabric to create a larger design. Quilts can also be made using appliqué, embroidery, and other techniques.

The materials you need for quilting include fabric, batting, thread, and a needle. You can also use a sewing machine to make quilting easier. There are many different types of fabric that can be used for quilting, including cotton, flannel, and silk. Batting is a type of insulation that is used to fill the quilt. Thread is used to sew the quilt together. And a needle is used to thread through the fabric.

There are many different quilting projects that you can try, from simple baby quilts to complex wall hangings. Once you learn the basics of quilting, you can let your creativity run wild. Quilting is a great way to use up scraps of fabric, and it can be a very rewarding hobby.

Sewing

Sewing is the process of using a needle and thread to join two or more pieces of fabric together. Sewing can be used to make a variety of items, including clothing, accessories, and home décor. There are many different sewing techniques, but the most common technique is straight stitching. Straight stitching involves sewing a straight line of stitches through two pieces of fabric. Sewing can also be done using other techniques, such as zigzag stitching, embroidery, and appliqué.

The materials you need for sewing include fabric, thread, a needle, and a sewing machine. You can also use other tools, such as scissors, a seam ripper, and an iron. There are many different types of fabric that can be used for sewing, including cotton, polyester, and silk. Thread is used to sew the fabric together. And a needle is used to thread the thread through the fabric. A sewing machine can make sewing easier and faster.

There are many different sewing projects that you can try, from simple tote bags to complex garments. Once you learn the basics of sewing, you can let your creativity run wild. Sewing is a great way to make your own clothes and accessories, and it can be a very rewarding hobby.

Knitting

Knitting is the process of using two needles to create loops of yarn. These loops are then joined together to form a fabric. Knitting can be used to make a variety of items, including sweaters, scarves, hats, and blankets. There are many different knitting stitches, but the most common stitch is the knit stitch. The knit stitch is created by wrapping the yarn around the left-hand needle and then pulling it through the loop on the right-hand

needle. Knitting can also be done using other stitches, such as the purl stitch, the cable stitch, and the lace stitch.

The materials you need for knitting include yarn and needles. There are many different types of yarn that can be used for knitting, including wool, cotton, and acrylic. Needles are used to create the loops of yarn. There are many different sizes of needles, so it is important to choose the right size for the yarn you are using. You can also use other tools, such as a yarn winder, a stitch marker, and a tapestry needle.

There are many different knitting projects that you can try, from simple scarves to complex sweaters. Once you learn the basics of knitting, you can let your creativity run wild. Knitting is a great way to make your own clothes and accessories, and it can be a very relaxing hobby.

Crocheting

Crocheting is the process of using a hook to create loops of yarn. These loops are then joined together to form a fabric. Crocheting can be used to make a variety of items, including blankets, scarves, hats, and amigurumi. There are many different crochet stitches, but the most common stitch is the single crochet stitch. The single crochet stitch is created by wrapping the yarn around the hook and then pulling it through the loop on the hook. Crocheting can also be done using other stitches, such as the double crochet stitch, the treble crochet stitch, and the slip stitch.

The materials you need for crocheting include yarn and a hook. There are many different types of yarn that can be used for crocheting, including wool, cotton, and acrylic. Hooks are used to create the loops of yarn. There are many different sizes of hooks, so it is important to choose the right size

for the yarn you are using. You can also use other tools, such as a yarn winder, a stitch marker, and a tapestry needle.

There are many different crochet projects that you can try, from simple coasters to complex blankets. Once you learn the basics of crocheting, you can let your creativity run wild. Crocheting is a great way to make your own clothes and accessories, and it can be a very relaxing hobby.

Cross-Stitching


Cross-stitching is the process of using a needle and thread to create X-shaped stitches on a piece of fabric. Cross-stitching can be used to create a variety of designs, including samplers, pictures, and ornaments. There are many different cross-stitch patterns available, and you can also create your own designs. Cross-stitching is a relatively easy craft to learn, and it can be a very relaxing hobby.

The materials you need for cross-stitching include fabric, thread, a needle, and a pattern. There are many different types of fabric that can be used for cross-stitching, including Aida cloth, linen, and evenweave. Thread is used to create the X-shaped stitches. And a needle is used to thread the thread through the fabric. A pattern is used to guide you as you stitch.

There are many different cross-stitch projects that you can try, from simple samplers to complex pictures. Once you learn the basics of cross-stitching, you can let your creativity run wild. Cross-stitching is a great way to make your own decorations and gifts, and it can be a very relaxing hobby.

Textile crafts are a great way to express your creativity. From quilting to sewing to knitting to crocheting to cross-stitching, there are many different

textile crafts to choose from. Each craft has its own unique set of materials, techniques, and projects. In this article, we have provided a comprehensive overview of five popular textile crafts. We hope that this article has inspired you to try a new textile craft. With a little practice, you can create beautiful and unique items that you will cherish for years to come.



A needle pulling thread: Quilt, sew, knit, crochet, cross stitching by Lissa Alexander

4.7 out of 5

Language : English

File size : 50136 KB

Text-to-Speech : Enabled

Screen Reader : Supported


Enhanced typesetting : Enabled

Print length : 561 pages

Lending




: Enabled



Parasols and Peril: Adventures in Grace

In the quaint town of Grace, where secrets hide in plain sight and danger lurks beneath the surface, a group of extraordinary young women embark on...



Flight Attendant Joe: A Dedicated Professional in the Aviation Industry

Flight Attendant Joe is a highly experienced and dedicated flight attendant who has been working in the aviation industry for over 15 years. He has...