
# Mastering Fingerstyle Etudes: Exploring Rhythm, Meter, and the Enchanting Sounds of Pop Rock for Ukulele

In the realm of music, fingerstyle etudes stand as intricate and enchanting pieces, demanding a mastery of rhythm, meter, and technique. For the ukulele enthusiast, the allure of fingerstyle playing is undeniable. It offers a unique blend of melody, harmony, and rhythmic complexity that captivates audiences.



### Fingerstyle Etudes - Rhythm & Metre (Pop & Rock

**Ukulele)** by Elisabeth Pfeiffer

★★★★★ 4.9 out of 5
Language : English
File size : 35213 KB
Text-to-Speech : Enabled
Screen Reader : Supported

Enhanced typesetting: Enabled
Word Wise : Enabled
Print length : 123 pages



In this comprehensive guide, we embark on a musical journey through the world of fingerstyle etudes, delving into the fundamentals of rhythm, meter, and the captivating melodies of pop rock for ukulele. Along the way, we'll explore techniques, exercises, and musical insights to elevate your playing.

### 1. Fingerstyle Techniques: A Foundation for Success

Fingerstyle playing requires a refined and precise technique. Here are some key fingerstyle techniques to master:

- **Fingerpicking:** Using your thumb, index, and middle finger to pluck individual strings, creating intricate melodies and harmonies.
- Arpeggios: Playing the notes of a chord in a sequential order, adding fluidity and movement to your performance.
- Strumming: Utilizing a pick or your fingernails to strum the strings, adding rhythmic accompaniment to your melodies.
- Hybrid Picking: Combining fingerpicking and strumming techniques to create a dynamic and expressive sound.

Mastering these techniques will provide a solid foundation for exploring fingerstyle etudes.

### 2. Rhythmic Explorations: Capturing the Beat

Rhythm is the heartbeat of music, and in fingerstyle playing, it takes on a crucial role. Understanding time signatures, accents, and syncopation will help you interpret etudes accurately.

**Time Signatures:** Time signatures indicate the number of beats per measure and the note value that receives one beat. For instance, a 4/4 time signature denotes four beats per measure, with the quarter note receiving one beat.

**Accents:** Accents emphasize certain beats within a measure, creating rhythmic interest and variation. Learn to identify and play accents accurately.

**Syncopation:** Syncopation occurs when musical accents fall on unexpected beats, adding rhythmic complexity and drive to your playing.

### 3. Meter Matters: Understanding Musical Structure

Meter refers to the grouping of beats into measures. The most common meter in pop rock music is 4/4, but exploring different meters, such as 3/4 or 5/4, can add variety and interest to your playing.

To grasp meter, count the beats in each measure and identify the accent pattern. This understanding will help you play fluently and with a solid sense of timing.

### 4. Pop Rock Melodies: Channeling the Beat

The melodies in pop rock etudes often draw inspiration from catchy pop hooks and memorable rock riffs. These melodies are typically characterized by:

**Catchy Hooks:** Melodies that instantly grab the listener's attention and stick in their mind, often featuring memorable chord progressions and vocal lines.

**Rock Rhythms:** Rhythmic figures inspired by rock music, such as driving eighth-note grooves, syncopated sixteenth-note patterns, and powerful power chords.

When playing pop rock etudes, aim to capture the spirit of these elements, infusing your performance with energy and charisma.

### 5. Fingerstyle Etudes for Ukulele: A Journey through Rhythm and Melody

Now, let's embark on a musical journey through some captivating fingerstyle etudes for ukulele:

- "Songbird" by Fleetwood Mac: This beautiful etude showcases arpeggiated fingerpicking and intricate fingerstyle patterns.
- "Hallelujah" by Leonard Cohen: A moving and thought-provoking etude with a haunting melody and a driving rhythmic groove.
- "Hotel California" by The Eagles: A masterful blend of fingerpicking, strumming, and percussive elements, capturing the essence of this iconic rock classic.
- "Blackbird" by The Beatles: A delicate and poignant etude featuring fingerpicking and a gentle waltz-like rhythm.
- "Stairway to Heaven" by Led Zeppelin: A challenging and rewarding etude with a complex fingerstyle arrangement and a haunting melody.

Each etude offers a unique challenge and an opportunity to refine your fingerstyle skills.

### **6. Practice Tips for Fingerstyle Mastery**

To master fingerstyle etudes, consistent practice is essential. Here are some tips to optimize your practice sessions:

- Break Down Etudes: Divide etudes into smaller sections and practice each part individually.
- Focus on Accuracy: Slow down and concentrate on playing each note cleanly and accurately.

- Use a Metronome: Practice with a metronome to improve your timing and rhythmic precision.
- Record Yourself: Record your practice sessions and listen back to identify areas for improvement.
- Stay Inspired: Listen to fingerstyle players you admire and study their techniques.

### 7. Performance Pointers for Fingerstyle Excellence

When performing fingerstyle etudes, several key elements contribute to a successful performance:

- Stage Presence: Engage your audience with your confidence, passion, and musicality.
- Dynamics: Vary the volume and intensity of your playing to add depth and expression.
- Visual Appeal: Use hand gestures and finger movements to enhance the visual appeal of your performance.
- Stage Communication: Connect with your audience through eye contact and verbal communication.

By embracing these performance pointers, you can elevate your fingerstyle playing and captivate your listeners.

The world of fingerstyle etudes is a treasure trove of musical possibilities, offering a path to mastery of rhythm, meter, and the captivating melodies of pop rock for ukulele. Through dedicated practice, a deep understanding of

musical concepts, and the pursuit of performance excellence, you can unlock the full potential of fingerstyle playing.

So, embark on this musical adventure, embrace the challenges of fingerstyle etudes, and let your ukulele sing with rhythm, melody, and passion. The journey to fingerstyle mastery awaits!




### Fingerstyle Etudes - Rhythm & Metre (Pop & Rock

**Ukulele)** by Elisabeth Pfeiffer

★ ★ ★ ★ 4.9 out of 5


Language : English File size : 35213 KB Text-to-Speech : Enabled Screen Reader : Supported Enhanced typesetting: Enabled Word Wise : Enabled Print length : 123 pages





### Parasols and Peril: Adventures in Grace

In the quaint town of Grace, where secrets hide in plain sight and danger lurks beneath the surface, a group of extraordinary young women embark on...



## Flight Attendant Joe: A Dedicated Professional in the Aviation Industry

Flight Attendant Joe is a highly experienced and dedicated flight attendant who has been working in the aviation industry for over 15 years. He has...