
A Comprehensive Guide to Embarking on Your Uber Driving Journey

In today's fast-paced world, the advent of ride-hailing services like Uber has revolutionized the transportation industry. With the flexibility and earning potential it offers, becoming an Uber driver has become a lucrative option for many individuals seeking a supplemental or full-time income.

However, venturing into the world of Uber driving requires careful consideration and preparation. This comprehensive guide will provide you with the necessary information and insights to help you make an informed decision about becoming an Uber driver and navigate the complexities of this dynamic profession.



A Guide to Uber Driving: What I Wish I Knew When I Started Uber Driving by Katie Startzman

🚖 🚖 🚖 🌟 4.2 out of 5	
Language	: English
File size	: 2464 KB
Text-to-Speech	: Enabled
Screen Reader	: Supported
Enhanced typesetting	: Enabled
Word Wise	: Enabled
Print length	: 14 pages
Lending	: Enabled



Getting Started: Eligibility and Requirements

Before you hit the road as an Uber driver, it's crucial to ensure that you meet the eligibility criteria and fulfill the necessary requirements.

- Age: You must be at least 21 years of age.
- Driving Record: A clean driving record is essential. In most cases,
 Uber requires drivers to have no major traffic violations or accidents within the past three years.
- Vehicle Requirements: The vehicle you use must meet specific age and condition standards set by Uber. Consult the Uber website for detailed vehicle requirements.
- Background Check: Uber conducts thorough background checks on all prospective drivers to ensure their safety and reliability.
- Insurance: You must have valid car insurance that meets the minimum coverage requirements set by Uber.

Understanding the Platform and Its Features

Familiarizing yourself with the Uber platform and its various features is key to maximizing your earnings and providing a seamless experience for passengers.

- Uber App: Download the Uber app and create a driver account. The app serves as your hub for managing trips, communicating with passengers, and tracking your earnings.
- Ride Options: Uber offers various ride options, including UberX, UberXL, and UberBlack. Each option has its own set of fares and eligibility requirements.

- Surge Pricing: During high-demand periods, Uber implements surge pricing to incentivize drivers and ensure passenger availability. Surge rates may vary based on location and time of day.
- Promotions and Incentives: Uber often runs promotions and offers incentives to drivers to encourage them to drive during certain hours or in specific areas.

Strategies for Success as an Uber Driver

To increase your earnings and enhance your overall Uber driving experience, consider implementing these strategies:

- Choose the Right Hours: Identify peak hours when demand is typically high and fares are surge-priced.
- Focus on Popular Areas: Position yourself near popular destinations such as airports, event venues, and city centers.
- Provide Excellent Service: Go the extra mile for passengers by being courteous, helpful, and maintaining a clean and comfortable vehicle.
- Build a Loyal Customer Base: Offer incentives to repeat customers and encourage riders to provide positive feedback.
- Stay Informed: Keep abreast of Uber updates, promotions, and changes in regulations to optimize your performance.

Financial Considerations and Earnings Potential

The potential earnings as an Uber driver can vary significantly depending on factors such as location, hours worked, and ride options offered. Here are some key financial considerations:

- Base Fares: Uber sets base fares for different ride options, and drivers earn a portion of these fares.
- Surge Pricing: During surge periods, drivers earn a percentage of the surge multiplier applied to the base fare.
- Tips: Passengers can choose to tip drivers through the Uber app, which can contribute to your overall earnings.
- Operating Costs: Factor in expenses such as gas, maintenance, insurance premiums, and vehicle depreciation when calculating your net income.
- Earnings Tracking: Use the Uber app to monitor your earnings, track expenses, and identify areas for optimization.

Safety and Security on the Road


As an Uber driver, your safety and the safety of your passengers are paramount. Here are some essential safety measures to prioritize:

- Trust Your Instincts: If you feel uncomfortable with a passenger or situation, trust your instincts and end the ride.
- Stay Alert and Aware: Pay attention to your surroundings, both inside and outside your vehicle.
- Use the Emergency Button: The Uber app includes an emergency button that directly connects you to law enforcement in case of an emergency.
- Report Incidents Immediately: Report any safety concerns or incidents to Uber for prompt action and support.

 Consider Additional Precautions: Install a dash camera for added security and evidence in case of accidents or disputes.

Embarking on a career as an Uber driver can be a rewarding and financially lucrative endeavor. However, it requires careful consideration, preparation, and adherence to safety guidelines. By understanding the platform, maximizing your earning potential, and prioritizing safety, you can navigate the complexities of Uber driving and achieve success on your journey.


Remember, the key to success as an Uber driver lies in balancing flexibility, professionalism, and a commitment to providing a safe and enjoyable experience for passengers.



A Guide to Uber Driving: What I Wish I Knew When I Started Uber Driving by Katie Startzman


🚖 🚖 🚖 🚖 4.2 out of 5	
Language	: English
File size	: 2464 KB
Text-to-Speech	: Enabled
Screen Reader	: Supported
Enhanced typesetting	: Enabled
Word Wise	: Enabled
Print length	: 14 pages
Lending	: Enabled





Parasols and Peril: Adventures in Grace

In the quaint town of Grace, where secrets hide in plain sight and danger lurks beneath the surface, a group of extraordinary young women embark on...



Flight Attendant Joe: A Dedicated Professional in the Aviation Industry

Flight Attendant Joe is a highly experienced and dedicated flight attendant who has been working in the aviation industry for over 15 years. He has...